



2023 Community Needs Assessment





Table of Contents

introduction	∠
About Hoosier Uplands	2
Service Area & Services Offered	2
Direct Service Statistics 2022	3
Overview of the Causes and Conditions of Poverty	4
What is Poverty?	4
How is Poverty Measured?	4
Understanding the Causes and Conditions of Poverty	5
Methodology	7
Client and Community Partners Surveys	7
Secondary Data	7
Service Area Demographics & Poverty Statistics	8
Population	8
Poverty	9
Community Needs	10
Client Survey Participants	10
Community Partners Survey Participants	10
Top Community Needs	12
Quality and Affordable Housing	12
Good Jobs with Adequate Wages, Benefits, and Opportunities	14
Assistance with Legal Services	16
Counseling Services	17
Programs for Youth	18
Additional Community Needs	19
Methods of Dissemination	20
Final Thoughts	20
Appendix 1: Client Survey Questions	21
Appendix 2: Community Partner Survey Questions	27
Appendix 3: Resources	29



Introduction

Community Action Agencies throughout the country are required to conduct a community needs assessment every three years. This needs assessment relies on relevant and current research literature, data from client surveys and community partner surveys, as well as data from the U.S. Census Bureau and Bureau of Labor Statistics. This community needs assessment is intended to guide Hoosier Uplands in developing its strategic plan to improve the economic security and well-being of low-income Hoosiers in its service area.

About Hoosier Uplands

Hoosier Uplands Economic Development Corporation is a local non-profit agency based in Southern Indiana that serves as an Area Agency on Aging, Community Action Agency, licensed Home Health Care and Hospice agency, and Community Housing Development Organization.

The mission of Hoosier Uplands is to plan, implement or cause to be implemented, and provide comprehensive services to the poor, elderly, and disabled. The corporation strives to alleviate poverty, improve living conditions, and provide access to health care and social services to those families and individuals in need within our service area. All endeavors are pursued with the client in mind, never forgetting the value of every human being or the importance of our responsibility to the public which we serve.

Service Area & Services Offered

Hoosier Uplands serves Crawford, Lawrence, Martin, Orange, and Washington Counties.

Extended service area for Aging Department: Crawford County.

Current program offerings include:

- 21st CCLC Afterschool Programs
- Affordable Housing Housing Development Projects
- Area Agency on Aging Case Management
- Energy Assistance
- Head Start & Early Head Start
- Health Department Administer local Martin Co. Health Dept. Services
- Home Health/Hospice
- Mental Health Services
- Mitchell Opera House
- Section 8
- USDA Child & Adult Care Food Program
- Weatherization
- WIC



Direct Service Statistics 2022

Hoosier Uplands served approximately 16,412 clients in 2022. Below is a partial breakdown of services that clients utilized.

• Energy Assistance: 3,707

Housing: 687Hospice: 68

Home Health Care: 519Aging & Disability: 982

• Section 8: 379

• Martin County Health Department: 1,438

• Children Services: 370



Overview of the Causes and Conditions of Poverty

We strive to make our communities places in which all Hoosiers can meet their basic needs and achieve financial well-being, enabling each person to reach their full potential and better contribute to their families and communities. Although poverty has existed in every society, scholars, government leaders, and social service providers offer a wide variety of thoughts about how best to tackle this multi-faceted epidemic. By better understanding poverty, how it is measured, and the causes and conditions of it, Community Action Agencies and their partners will be better equipped to develop interventions that are responsive to community conditions.

What is Poverty?

Globally and here in the United States, there have been longstanding efforts to end poverty. In 1964, President Lyndon Johnson declared war on poverty in his State of the Union address, proclaiming, "Our aim is not only to relieve the symptom of poverty, but to cure it and, above all, to prevent it." He launched an effort that resulted in the development of Community Action Agencies, which still carry forward the mission of ending poverty and promoting community development today. Sargent Shriver, who led the development of solutions, described the War on Poverty as "a means of making life available for any and all pursuers. The War on Poverty tries only to create the conditions by which the good life can be lived."

"Poverty is hunger. Poverty is lack of shelter. Poverty is being sick and not being able to see a doctor. Poverty is not having access to school and not knowing how to read. Poverty is not having a job, is fear for the future, living one day at a time. Poverty has many faces, changing from place to place and across time, and has been described in many ways. Most often, poverty is a situation people want to escape."

-The World Bank

How is Poverty Measured?

In the United States, poverty is measured by comparing a person's or family's income to a poverty threshold. This threshold is set at three times the cost of a minimum food diet in 1963, adjusted for inflation, and is responsive to family size. The U.S. Census Bureau is the government agency in charge of measuring poverty. As *Overlooked and Undercounted: Struggling to Make Ends Meet in Indiana* shows, this method of measuring poverty fails to count many who struggle. When a county- and family-specific basic needs budget is compared to family incomes in Indiana, the scope of income inadequacy in our state comes into sharper focus and includes many more individuals than are captured in traditional poverty measures.



Understanding the Causes and Conditions of Poverty

While poverty is, at its most simplistic level, a shortage of income, teasing apart the causes and associated conditions of these income shortfalls can be much more challenging and will vary based on local, state, and national policy choices as well as variations in communities, institutions, and individuals. Understanding the causes and conditions can assist in the development of effective solutions. Theories about the causes of poverty fall into three broad categories: political, structural, and behavioral. These focus attention on different sets of actors and interventions to address poverty. Community Action Agencies tend to work across all categories. Whether explicit or implicit, an individual's or organization's theories about the causes of poverty can shape decision-making about approaches.

Because employment is so central to a household's ability to make ends meet in the United States, job loss, a decline in earnings, a lack of education, a disability, and the presence of children and/or caregiving responsibilities can cause poverty.ⁱⁱⁱ Lack of access to foundational resources such as transportation, child care, health care, and decent, affordable housing, as well as in interaction with the justice system, can also cause poverty.^{iv} This can trap children and families in a cycle that is difficult to escape.^v



There are disparities in the prevalence of poverty by race, gender, ability, age, and other identities. Historic and ongoing discrimination at all levels of society - from policies that prevented Black families from accruing wealth through homeownership to discrimination in employment^{vi} to differing expectations about who should provide care to young children^{vii} - contribute to these disparities. In turn, poverty can lead to low education levels, lack of or underemployment, poor housing conditions, food insecurity, mental and physical health challenges, and an inability to access additional resources to live a happy and healthy life that show up disproportionately for certain groups.



Adding to this, the COVID-19 pandemic has had dramatic effects on our economy, public health, and perhaps most importantly our most precious asset, our children. It increased housing and food insecurity, reduced familial income, impacted children's school performance and mental health, and increased abuse and child maltreatment. School closures contributed to many of these factors as students were unable to access meals provided at school, social support systems, and a safe environment away from abusers. Brown University projected, based on learning patterns of five million students, that school-aged children in the United States learned less than 50% of math skills and less than 70% of language art skills than they would have acquired with in-person learning the previous spring. The Organization for Economic Cooperation and Development has estimated that school closures will result in approximately a 3% lower income for children affected by the closures over their entire lifetime, but it will be even more deeply felt by vulnerable children who will have larger learning losses, and therefore deeper losses in lifetime earnings. Remaining mindful of the new landscape and challenges COVID-19 created will be necessary in efforts to address poverty.

Finally, poverty leads to associated conditions that can compound the challenges of providing support to help individuals reach and maintain self-sufficiency. These include hunger, limited access to education and other services, discrimination, exclusion, and lack of opportunities for civic participation.* Physiological effects such as toxic stress and poor physical health can create additional barriers. Evidence suggests that these can be particularly damaging for young children, as they impact brain development and cognitive function.xi Addressing these conditions – as well as the root causes of poverty – are critical to achieving widespread well-being.

Community Action Agencies can:

- Engage staff and community members in reflection on assumptions about the causes and conditions of poverty
- Ensure that all individuals receive fair and equitable treatment through ongoing internal and external evaluation
- Be responsive to disparities in poverty through programming selection
- Collect data on the causes and conditions of poverty in their service area



Methodology

Client and Community Partners Surveys

Between January and May 2023, the Indiana Community Action Poverty Institute created and conducted both client and community partners surveys using SurveyMonkey for Hoosier Uplands. The client survey consisted of 51 questions that were reviewed by Hoosier Uplands staff and revised according to their needs. Surveys were sent by email to clients of Hoosier Uplands in February of 2023 and were active until April 2023. The survey consisted of multiple choice and open-ended questions. One hundred eighty-eight clients completed the survey over this time. The community partner survey consisted of 24 multiple choice and open-ended questions. It was opened and closed in May of 2023, and completed by 66 participants.

During the data analysis process, incomplete surveys were filtered out and not included in the findings. The completeness of the survey was determined by participants finishing the entire survey, not answering every question. Due to respondents not having to answer all the questions, some tables will not include all participants. The survey team utilized SurveyMonkey analysis software to analyze multiple choice survey questions. Open-ended survey questions where numbers were exported to Excel for further analysis, and some responses that allowed participants to write in written responses were coded for themes using NVIVO software.

Secondary Data

While a primary focus of the community needs assessment is elevating the voices and expressed needs of low-income Hoosiers, secondary data drawn from the U.S. Census Bureau's American Community Survey and other national surveys provide valuable supplemental information about the service area throughout the report. The American Community Survey is conducted yearly and sent to a sample of approximately 3.5 million addresses in the 50 states, District of Columbia, and Puerto Rico. It asks about a range of topics, including education, employment, internet access, and transportation and typically achieves a high response rate (85.3% in 2021). Local, state, and national leaders depend on the American Community Survey to understand local issues, develop programs, and distribute funding. These secondary data are intended to help speak to the scope of needs facing local communities and thereby assist in strategic planning.



Service Area Demographics & Poverty Statistics

Demographic data offer a snapshot of who lives in particular communities at a given time and can provide a basis for understanding the needs of a community. For example, communities with a large proportion of older Hoosiers may require more services related to aging while those whose communities vary greatly on ethnicity and primary language data may require more translation and interpretation services.

Population

	Service Area	Crawford	Lawrence	Martin	Orange	Washington
					J	
Population	111,395	10,370	44,412	9,587	19,401	27,625
Under 18 years	24,744	2,219	9,650	2,136	4,414	6,325
Under 5 years	6,249	562	2,487	578	1,165	1,457
5 to 17 years	18,495	1,657	7,163	1,558	3,249	4,868
18 to 34 years	20,791	1,921	8,282	1,703	3,626	5,259
35 to 64 years	44,952	4,207	17,924	3,836	7,614	11,371
65 years and over	20,908	2,023	8,556	1,912	3,747	4,670
,				r	ı	
Male	55,341	5,336	21,824	4,830	9,716	13,635
Female	56,054	5,034	22,588	4,757	9,685	13,990
					ı	
White alone	106,900	9,917	42,509	9,313	18,343	26,818
Black or African American alone	491	45	105	13	313	15
American Indian and Alaska Native alone	238	16	150	61	8	3
Asian alone	456	0	290	1	102	63
Native Hawaiian and Other Pacific Islander alone	20	0	20	0	0	0
Some other race alone	536	45	298	49	68	76
Two or more races	2,754	347	1,040	150	567	650
Hispanic or Latino origin (of any race)	1,610	83	776	39	347	365

Source: U.S. Census Bureau, 2017-2021 American Community Survey 5-Year Estimates



Poverty

Across the five counties Hoosier Uplands serves, approximately 14,081 Hoosiers are experiencing poverty (12.6%). These Hoosiers were more likely to be female, age 35-64, and White.^{xii} At the same time, a higher proportion of children under 5 (16.9%), children age 5-17 (16.77%), individuals age 18 to 34 (14.6%), Black (18.9%), American Indian / Alaska Native (27.7%), Bi/Multiracial (24.8%), and Hispanic/Latino (17.7%) Hoosiers in the service area experienced poverty.

	Number in poverty	% in poverty	State % in poverty
Total Population	14081	12.6%	12.5%
Male	6101	11.0%	11.2%
Female	7980	14.2%	13.7%
Under 5	1055	16.9%	19.2%
5 to 17	3093	16.7%	16.0%
18 to 34	3034	14.6%	16.1%
35 to 64	4830	10.7%	9.8%
65+	2069	9.9%	7.7%
White	13,180	12.3%	10.3%
Black	93	18.9%	25.8%
American Indian / Alaska Native	66	27.7%	20.2%
Asian	**	**	14.7%
Native Hawaiian / Pacific Islander	**	**	14.7%
Other	**	**	21.2%
Two or More Races	682	24.8%	18.1%
Hispanic / Latino ^{xiii}	285	17.7%	19.4%

Source: U.S. Census Bureau, 2017-2021 American Community Survey 5-Year Estimates



Community Needs

Local governments, community programs, and advocates are constantly working to understand the needs of their residents. This is particularly important in light of the disruptions caused by the COVID-19 pandemic. Knowing what needs are most important to residents can ensure that community members are able to live happy, healthy, and productive lives. Our primary method of establishing needs was through direct consultation with low-income Hoosiers in the service area. We used a client survey to ask respondents to identify three services that would improve their lives (blank entry) and to rank their top five unmet needs from a pre-established list of 20 common needs. The blank entry allowed us to capture needs not represented in the list and to represent Hoosiers' needs in their own words. For each identified need, a selection of the respondents' own words are used to explain the perceived need, while research studies and secondary data provide additional perspective on the need's relationship to poverty.

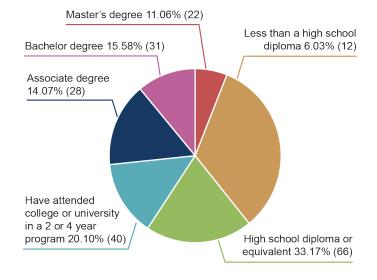
Client Survey Participants

Survey participants represented low-income residents of Lawrence County (51.1%), Martin (8.51%), Orange (21.8%), and Washington (18.1%) counties.

Among survey respondents:

- 96.3% of survey participants identified as White, 1.6% as Black, and fewer than 1% as American Indian or Alaskan Native.
- Less than 1% were Hispanic or Latinx.
- 48.7% of survey participants stated that there are children who live in their household at least part-time, and 9.0% stated that the children in their household are either their grandchildren or the children of a family member.
- 15.4% of survey participants reported that someone in their household went hungry at least one day each week.
- 43.2% of survey participants reported that a member of their family had a disability.

Educational attainment varied from less than a high school diploma to master's degree or higher.

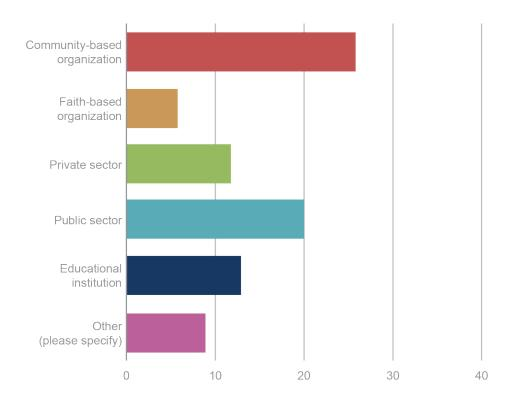


Community Partners Survey Participants

Gathering information from key sectors of the community can provide valuable information in assessing needs and resources. These sectors include community-based organizations, faith-



based organizations, private sector, public sector, and educational institutions. We engaged community partners in a survey to understand the effectiveness and scope of assistance being provided to deal with the causes and consequences of poverty in the service area. Below are the ways in which community partners identified themselves on the survey (note that respondents could select more than one affiliation).





Top Community Needs

The following top five needs as identified by clients and community partners are ranked from greatest, and the clients' top five identified needs are discussed in depth below. These are compared to the top five needs identified on the 2020 community needs assessment.

Comparison of the Top 5 Needs Identified on Current and Previous Surveys					
	2023 Clients	2023 Community Partners	2020 CNA		
1	Quality and affordable housing	Help to make housing more affordable (rental assistance, housing vouchers, housing development)	Good jobs with adequate wages, benefits and opportunities		
2	Good jobs with adequate wages, benefits and opportunities	Programs and activities for youth	Programs and activities for youth		
3	Assistance with legal services	Counseling services	Addiction treatment services		
4	Counseling services	Addiction treatment services/Good jobs with adequate wages, benefits, and opportunities (tie)	Quality and affordable housing		
5	Programs and activities for youth	Second chance hiring programs for those with criminal records	Second chance hiring programs for those with criminal records		



Poor housing quality and lack of stable housing can be both a cause and condition of poverty. Researchers find that low-cost, decent quality housing in areas with job opportunities can make a significant difference in addressing poverty. **v* Conversely, poor-quality housing can lead to poor health outcomes, causing poverty. **v* Weatherization is a strategy for addressing housing quality that also contributes to reduced utility costs, improving a household's financial position. **v*i



The U.S. Census Bureau asks Hoosiers about housing quality and affordability as part of the American Community Survey. Table 1 shows the estimated number of housing units in the service area and the percent that have one or more of following conditions: 1) lacking complete plumbing facilities, 2) lacking complete kitchen facilities, 3) with 1.01 or more occupants per room, 4) selected monthly owners costs as a percentage of household income greater than 30 percent, and 5) gross rent as a percentage of household income greater than 30 percent.

Table 1. Percent of Units with Poor Housing Affordability/Quality Conditions in Hoosier Uplands' Service Area

Owner-Occupied Units:	36,283
% Owner-Occupied Units with One or More Condition:	16%
Renter-Occupied Units:	9,159
% Renter-Occupied Units with One or More Condition:	37%

Source: U.S. Census Bureau, 2017-2021 American Community Survey 5-Year Estimates

Fair Market Rents are estimates of the 40th percentile gross rents for standard quality units within an area. **x*vii* Spending more than 30% of income on rent is considered being 'cost-burdened.' In Table 2 below, the 2023 FMRs for the service and minimum household income required to avoid being cost burdened are provided.

Table 2. Fair Market Rents and Required Monthly Income to Avoid Cost Burden

	One Bedroom	Income Required	Two Bedroom	Income Required
Crawford	\$651	>\$2,170	\$826	>\$2,753
Lawrence	\$650	>\$2,167	\$856	>\$2,853
Martin	\$628	>\$2,093	\$826	>\$2,753
Orange	\$628	>\$2,093	\$826	>\$2,753

Source: U.S. Department of Housing and Urban Development 2023 FMR

Community Action Agencies can:

- Provide weatherization and other housing quality improvement services
- Invest in or collaborate to create affordable housing options
- Connect Hoosiers in need with Housing Choice Vouchers and other housing stabilization or homeownership programs



Good Jobs with Adequate Wages, Benefits, and Opportunities

"Better pay."

In clients' own words:

"I can't really land a high-class job making decent money." "Employer-sponsored daycare. Work from home."

'Technical certification

program assistance."

"Childcare that I could pay for but doesn't make it not worth me going to work."

"Mental health leave from work."

"Job placement."

"Help for going back to school."

In community partners' own words:

"People around here are struggling so much, and those who make too much for our program usually do not make enough to be able to afford preschool or childcare on their own. More dollars in their pocket would allow them the freedom to choose from other high quality preschool services."

"Eight dollars per hour is the norm in this area, and many people are choosing to leave to find better opportunities. There used to be enough manufacturing to absorb almost anyone without an advanced education and allow them to earn a good wage, but now even people with advanced degrees earn less than high school graduates in other areas."

"[We need] second chance hiring programs for those with criminal background."

Addressing unemployment, underemployment, and low-wage work through pathways to highwage jobs is a key mechanism to address poverty. Paid employment is the primary mechanism through which individuals in the U.S. receive income. Unfortunately, pre-Covid, 44% of the workforce worked in low-wage jobs, earning at or below 200% of the federal poverty threshold.xviii While some workers in low-wage or unstable jobs adopt a second job or "side hustle" to help make ends meet,xix these added hours can be unsustainable, especially for families with caregiving responsibilities. Table 3 shows the most common occupations for the Southern Indiana Non-Metropolitan Area.

Table 3. Most Common Occupations in Southern Indiana Nonmetropolitan Area

	Estimated Number	
Occupation	Employed	Median Hourly Wage
Misc. Assemblers and Fabricators	11,590	\$19.53
Heavy and Tractor - Trailer Truck Drivers	5,110	\$23.52
Fast Food and Counter Workers	4,750	\$10.91
Laborers and Freight, Stock, and Material Movers	4,660	\$16.83
Cashiers	4,630	\$11.25



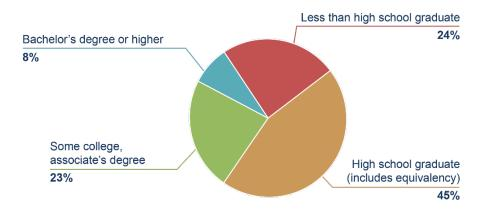
Source: U.S. Bureau of Labor Statistics Occupational Employment and Wage Statistics May 2022

Job search supports and other supportive services such as stabilizing housing and providing childcare and transportation are essential to creating pathways to good jobs. Preserving attachment to the workforce also requires addressing mental and physical health, as concentration and productivity can be affected by health concerns, and the social stigma of mental illness may further worsen employment prospects or outcomes. Survey respondents listed childcare issues, inability to find jobs with adequate wages, flexibility needed to attend appointments, and criminal history as among the reasons they were not working or were only working part time.

Helping workers think beyond wages to the benefits they will need to maintain employment and financial stability may also prove productive. For example, new parents can experience large income gaps around the birth of a child^{xxi} while lack of health insurance coverage or underinsurance can lead to medical debt.^{xxii} Attending to benefits like health insurance, paid leave, and savings options can insulate families from falling back into poverty in the future.

Lacking the skills necessary for certain types of employment may also be a barrier, as 83% of businesses in Indiana report that they are struggling to fill open positions, with 48% reporting that applicants lack the skills and qualifications they need. **xiii* Among individuals in poverty in Hoosier Uplands' service area, the U.S. Census Bureau estimates that more than two-thirds have a high school degree or less. Figure X represents the estimated breakdown of educational attainment among individuals in poverty in the service area.

Figure 1. Educational Attainment of Individuals in Poverty in Hoosier Uplands' Service Area



Source: U.S. Census Bureau, 2017-2021 American Community Survey 5-Year Estimates



Community Action Agencies can:

- Connect individuals with job search and application services
- Use the self-sufficiency standard calculator or other tools to help individuals understand what wage will be needed to meet self-sufficiency
- Help individuals plan for benefit cliffs as they move into higher-wage jobs or receive promotions
- Connect individuals to education and training programs that will support their entry into higher wage jobs
- Serve as a model employer in their community
- Offer services that support the employment of working-age adults, such as child care and access to transportation

Assistance with Legal Services

In client's own words:

"Free lawyer for problems."

"Need assistance with advanced directive information."

"Child support."

The federal government recognized the importance of legal services to poverty reduction and began to fund civil legal aid as part of the War on Poverty in the 1960's. This support has yielded many benefits as cases brought by civil legal aid programs have increased rights for tenants, welfare recipients, consumers, and other low-income Americans. However, current funding for legal services in Indiana is insufficient to serve low-income Hoosiers seeking such aid. In a typical year, four out of five low-income families experience at least one civil legal problem. An estimated 30 percent of the cases for which households sought assistance - and an even greater proportion of the civil legal problems low-income households faced - were not served at all by Indiana's legal aid system. XXIV

The top three legal areas in which unrepresented parties often appear are family issues (73.9%), consumer and finance issues (64.4%) and rental housing (52.0%). Given the complexity of civil matters, unrepresented parties receive worse outcomes than people who receive counsel; unrepresented parties were never or rarely successful in legal issues and are estimated to have a fail rate of 65.9% in disability cases, 57.6% in employment cases, 57.6% in veterans' affairs cases, and 49.4% in medical services cases.*** Representation matters.

Community Action Agencies can:

- Screen for legal needs and refer to appropriate resources
- Offer "Know Your Rights" sessions or materials
- Establish CAA-legal partnerships modeled after medical-legal partnerships that embed legal professionals in their organization.



Counseling Services

In their own words:

"Mental health help."

"Medical bill assistance and affordable/accessible mental health."

"More telehealth /mental online care coverage by HIP or affordable [care]." "Classes on healthy relationships."

"Children/family counseling outside of school setting like over the summer."

Mental and physical health conditions are both a cause and condition of poverty. There are vicious cycles at work that allow people to continually stay in poverty and ultimately produce intergenerational effects related to a person's mental and physical health. Those experiencing low income or poverty are one and a half to three times more likely to experience depression or anxiety. A loss in income can produce stress and anxiety for a person and their household, while mental illness can also worsen economic outcomes. The effects of depression and anxiety, such as loss of attention span and a distorted memory, are likely to influence a person's economic decisions regarding their work and consumption habits.xxxii

Interventions to address mental and physical health and poverty must be complementary in order to make progress. In order to be economically productive, mental equilibrium is essential. On a positive note, interventions such as cash transfers and broader antipoverty programs have been shown to reduce depression and anxiety in randomized trials.xxvii,

Community Action Agencies can:

- Connect with, co-locate, or offer health services to ensure that clients can receive treatment for physical and mental health
- Embed screening and referral systems for physical and mental health in other client services
- Equip frontline staff to be responsive to physical or mental health needs



Programs for Youth

"Affordable childcare."

In clients' own words:

"Having afterschool completely covered."

"Schools that will work with special needs more."

"I cannot find a sitter in my price range that will be consistent."

In community partners' own words:

"We currently do not have any "community" type centers that serve youth in any of our communities. This type of facility would be able to serve multiple needs in the community including counseling, education for families, possibly childcare, etc."

"There used to be stuff around here to do and it seems like there's less and less for kids to do. Parenting classes would be beneficial, especially after COVID when everything was so different and now the children we are seeing are being parented very differently as well."

Children rarely get a second chance at education or a healthy start; xxviii therefore, it is important that interventions surrounding youth be implemented at an early age, and include financial supports, nutritional health, quality education, and opportunities for decision making in preparation for job readiness. For decades, evidence has shown that access to reliable quality early education to be a preventative factor in decreasing poverty, as this ensures that parental figures can maintain gainful employment. Additionally, UNICEF recommends the use of Universal Child Benefits as a measure to decrease poverty. xxix During the COVID-19 Pandemic, the U.S. used this tactic in the form of Child Tax Credits. Cash assistance to families has been shown to decrease involvement in child protective services and promote brain development. However, simply improving the economic stability of the family will not necessarily prevent the development of child and adolescent problems such as academic failure, antisocial behavior, drug abuse, and depression, all of which can undermine future economic wellbeing, and all of which have increased since the COVID-19 pandemic.xxx The utilization of evidence-based familyand school-based prevention programs are effective in addressing behavioral, emotional, cognitive, and neurophysiological factors that can put children at risk for continued poverty in adulthood. xxxi Despite the fact that youth make up almost a quarter of the state's population, they are rarely engaged in decision-making processes about the programs and services they need. Ensuring that youth have a say in the design of interventions is also a best practice.



Community Action Agencies can:

- Make youth programs free or low-cost
- Provide affordable high-quality childcare
- Develop free Summer Lunch Programs and other means to promote access to nutrition and basic needs
- Design incentivized youth work training programs that introduce responsibility and job readiness
- Involve youth in the decision-making process for youth programs

Additional Community Needs

In response to the open-ended question, participants also expressed a variety of other needs, including:

Food/Nutrition Supports

"Meals." "More income for groceries." "Food stamps." "Being able to purchase food for my dietary requirements that doesn't make me have to choose from eating properly or paying bills." Farmers market access."

Transportation

"Gas for car." "This area needs transportation services for the elderly and disabled." "Newer vehicle." "Assistance for car repairs"

Insurance

"Home insurance." "Health insurance assistance." "Better dental coverage."

Awareness of Programs

"A letter etc. to let us know what programs are available."

Tax Assistance

"A credit on house taxes."

Interestingly, community partners prioritized the following in their top five, which were not in the top five for clients:

Addiction Services: "More research and data for the 'why/root cause' of drug issues." "Substance abuse treatment." "The addiction level is astronomical and is destroying the lives of a sizable number of people in the community, and preventing them from benefitting from any opportunities provided to them."

Counselors who Work with Families toward Self-Sufficiency: "If we can help families understand how to break negative cycles for their personal situations, we can improve quality of life for generations to come."



Methods of Dissemination

The needs assessment serves as a guide for Hoosier Uplands to leverage new funding sources, recognize the impact of the services they provide, and understand how they can improve their agency. The results of the evaluation will be disseminated in the following ways:

- Hoosier Uplands' website and social media,
- · reports for funders,
- marketing materials such as flyers, guides, pamphlets, etc.,
- presentations for local conferences and at meetings with community partners,
- and in Hoosier Uplands' newsletters.

Final Thoughts

The top identified needs will require resources and interventions at the family, agency, and community levels.

Family

- Financial education and resources to better meet basic needs such as food, transportation, child care, and housing.
- Connection to existing resources to obtain employment.
- ·Legal assistance to understand rights.
- · Mental health services.

Agency

- Funding to expand housing supports.
- Partnerships to meet community needs for legal assistance, youth programming, and counseling.
- Professional development to build staff capacity.

Community

- Greater supply of affordable housing.
- Employers offering family-sustaining wages/benefits and education/skills pathways to good jobs.
- Programs and services developed in collaboration with youth.
- Coalitions to advocate for systems change related to foundational needs, jobs, and programs.

Community Action Agencies are leaders in the complex and ever-changing work of addressing the causes and conditions of poverty in Indiana. Through deep understanding of the contexts in which Hoosiers are born, grow up, work, and raise families, they innovate, adapt, and serve. When Hoosiers are financially stable, they can reach their full potential and better serve their families and communities. All Hoosiers owe a debt to these agencies as they continue to fight on the front lines of the War on Poverty.



Appendix 1: Client Survey Questions

Question 1:

What county do you live in?
Zip Code

What is your age group?

[18-24] [25-34] [35-49] [50-64] [65-69] [70+]

What is your gender?

[Male] [Female] [Non-Binary] [Prefer not to say]

What is your race/ethnicity? Check all that apply.

[White]

[Black]

[American Indian or Alaskan Native]

[Asian American or Pacific Islander]

[Hispanic or Latinx]

[Prefer not to say]

[Other (please specify)]

What languages are spoken in your home: Check all that apply.

[English] [Spanish] [French] [Portuguese] [American Sign Language] [Haitian Creole] [Arabic]

[Burnese] [Chinese] [Farsi] [Korean] [Kurdish] [Somali] [Tagalog] [Vietnamese]

[Other (please specify)]

What is your household status?

[Single] [Married] [Partner] [Living with roomate/s]

How many adults - including yourself - are in your household?

Are there children who live in your household at least part of the time?

[Yes] [No]

How many children, by age, are in your household?

Are any of the children in your household your grandchildren or the children of another family member? [Yes] [No]

Are you eligible to receive child support for the children in your household?

[Yes] [No]

Choose the statement that BEST describes your child support situation:

[We receive it regularly for all eligible children]

[We receive it regularly for some but not all the children]

[We receive it sometimes but not regularly]

[We do not receive it but have attempted to receive it]

[We do not receive it and do not want to pursue it]

[Other (please specify)]



Which of the following best describes your access to childcare?

[Childcare is provided by a family member or friend]

[Children not enrolled in childcare]

[Children on a waitlist for enrollment in childcare]

[Child enrolled in childcare voucher program for care at a home-based, center or ministry]

[Child enrolled in childcare that we pay for completely]

[Children are old enough/capable to care for themselves]

[Other (Please specify)]

Which of the following BEST describes the reason that your children are not enrolled in childcare (a licensed home, a center, or a ministry)?

[We prefer for our children to be cared for by family or friends]

[We can't afford childcare]

[We can't find childcare near our home or work]

[We can't find childcare for the hours we need it]

[We can't find childcare to support our child's/children's special needs]

[Other (please specify)]

What is the MONTHLY income of all household members combined? (Please use whole numbers only.)

What is your employment status?

[Unemployed, looking for work]

[Unemployed, not looking for work]

[Employed, work part-time]

[Work full time at one job]

[Work more than one job]

[Retired]

[Stay-at-home caregiver]

Which of the following statements best describes why you are struggling to find employment?

[Can't find the hours/schedule I'm looking for]

[Do not have the skills I need to get the job I want]

[Can't find the wage I need to get by]

[Can't find a job because of prior criminal history]

[Other (please specify)]

Which of the following statements best describes why you are working part-time?

[Can't get enough hours]

[Want to work part time]

[Other (please specify)]

Why do you prefer to work part time?

What is your highest level of education:

[Less than a high school diploma]

[High school diploma or equivalent]

[Have attended college or university in a 2 or 4 year program but didn't finish it]

[Associate's Degree]

[Bachelor's Degree]

[Master's degree or higher]

What is your experience with training certificates or licensing programs?

[Have never done a training program]

[Have attended a training program but did not finish it]

[Participated in an on-the-job training program at my work, but it did not include a certificate]

[Have a certificate or license from a specific job training program]



Which public and/or charitable programs do you and your families receive support from? (Check all that apply)

[Temporary Assistance for Needy Families (TANF)]

[SNAP (formerly Food Stamps)]

[Women, Infants, and Children Nutrition Program (WIC)]

[Free or Reduced School Lunch]

[Housing Choice Voucher (Section 8)]

[Emergency Rental Assistance]

[Medicaid]

[Children's Health Insurance Program]

[Affordable Care Act Subsidies]

[Child Tax Credit]

[Earned Income Tax Credits]

[Child Care Vouchers/ CCDF/ On-My-Way-PreK]

[Food Banks]

[Free Health Clinics]

[Other (please specify)]

Which of the following services have you received from Hoosier Uplands?

[Multiple Choice Program Specific Services]

[None of the above]

[Other (please specify)]

How many days a week are you or someone in your household experiencing hunger?

Please rank the following bills from MOST LIKELY to delay paying if you are struggling to make ends meet to least likely to delay paying?

[Rent/Mortgage]

[Car Insurance]

[Utility bill (gas, electric, propane)]

[Child Care]

[Health Insurance]

[Groceries]

[Gas for Car]

[Child support payments]

[Medical expenses]

What THREE services would make your life better?



What are your TOP 5 unmet needs? (Choose only 5)

[A place to go to get help with applying for Social Security, SSDI, WIC, TANF, etc.]

[Assistance with legal services (e.g. family law, evictions, expungement, debt collection)]

[Counselors who work with families toward self sufficiency]

[Neighborhood clean-up projects]

[Crime awareness / crime reduction]

[Assistance with fines & fees]

[Good job with higher wages & benefits and/or opportunities to advance]

[GED classes]

[English as a second language classes]

[Computer skills training / job skills training]

[Help with job search & applications]

[Budgeting classes and/or credit counseling/repair]

[Parenting classes and/or classes on healthy relationships]

[Nutrition education / healthy eating workshops]

[Counseling services]

[Programs and activities for youth]

[Programs and activities for seniors]

[Help with home health problems, like mold or lead]

[Help to make homes more energy efficient (weatherization)]

[Addiction treatment services]

[Second-chance hiring programs for those with criminal records]

[Help to make housing more affordable (e.g. rental assistance, housing voucher)]

Do you have health insurance?

[Insurance through my employer]

[Insurance through a marketplace plan / plan I purchased for myself]

[Medicare]

[Hoosier Healthwise /HIP /Medicaid]

[TRICARE or Health Care Provided by Dept. Of Veterans Affairs]

[No insurance]

[Other]

Have any of the following made it difficult to obtain insurance? (Check all that apply.)

[Cost]

[Lack of knowledge of available options]

[Not offered by my employer]

[None of the above]

[Other (please specify)]

Are any of these true for you or a member of your family?

[Deaf or have serious hearing difficulty]

[Blind or having serious difficulty seeing even when wearing glasses]

[A physical condition or disability that impedes daily activities]

[A developmental/mental/emotional condition that impedes daily activities]

[None of the above]

Question 9:

Which family members in your household are deaf or have serious hearing difficulty? (Check all that apply)

[You]

[Spouse]

[Child under 12]

[Child 12-17]

[Child over 18]

[Other family member who lives in the home]



Question 10:

Which family members in your household are blind or having serious difficulty seeing even when wearing glasses? (Check all that apply)

[You]

[Spouse]

[Child under 12]

[Child 12-17]

[Child over 18]

[Other family member who lives in the home]

Question 11:

Which family members in your household has a physical condition or disability that impedes daily activities? (Check all that apply)

[You]

[Spouse]

[Child under 12]

[Child 12-17]

[Child over 18]

[Other family member who lives in the home]

Question 12:

Which family members in your household has a physical condition or disability that impedes daily activities? (Check all that apply)

[You]

[Spouse]

[Child under 12]

[Child 12-17]

[Child over 18]

[Other family member who lives in the home]

Question 13:

Does anyone in your household have a drug/alcohol problem?

[Yes, someone in my household misuses drugs/alcohol and is not receiving treatment]

[Yes, someone in my household misues or has a dependence on drugs/alcohol but is receiving treatment] [Someone in my household has misused or had a dependence to drugs/alcohol, received treatment, and is currently not using]

[No, no one in my household has an addiction to drugs/alcohol]

Which of the following best describes your access to transportation?

[No access to transportation]

[Use public transportation]

[Have a car, but can't afford to maintain it]

[Have a car that I can afford and it is dependable]

Do you (and your spouse/partner, if applicable) have.... (Check all that apply)

[a checking account?]

[a savings account?]

[a credit card?]

[an account designated for retirement savings (like a 401k or IRA)?]

In the past 12 months, did you and/or your partner:

[Purchase a money order from a place other than a bank]

[Cash a check at a place other than a bank]

[Take out a payday loan or payday advance at a payday lending store]

[Take out a payday or personal installment loan online]

[Used a rent-to-own center to get furniture, electronics, etc...]

Are you behind on payments or in collections on any of your debts?

[Yes] [No]

Do you or anyone in your household have medical debt greater than \$500?

[Yes] [No] [Other (please specify)]



Please describe the housing arrangement where you currently live.

[I am currently without housing]

[I rent my home]

[I own my home]

[Other (please specify)]

Question 14:

You responded that you are currently without housing. Which of these best describes your sheltering circumstances?

[I am currently in temporary housing (shelter, etc.)]

[Live with family or friends (not an owner or listed on the rental contract)]

[Living in a car]

[Living outside (unsheltered)]

Question 15:

You responded that you rent your home. Which of these best describes your renting arrangement?

[Rent a subsidized home, apartment or other housing unit]

[Rent an unsubsidized home, apartment or other housing unit]

[Other (please specify)]

Question 16:

How much is your rent per month? (Please use whole numbers only)

Are you currently behind on rent?

[Yes]

[No]

Question 17:

You responded that you own your home. Which of these best describes your home ownership status?

[Own a home with a mortgage or loan]

[Own a home free and clear (without a mortgage or loan)]

[Own a home on land contract or with a rent to own/lease to own agreement]

[Own a mobile home with or without a mortgage, and pay lot rent]

[Own a mobile home with or without a mortgage on land that I own]

Question 18:

How much is your mortgage payment? (Please use whole numbers only.)

Are you currently behind on mortgage payments?

[Yes] [No]

Question 19:

How much are the payments on your rent/lease to own agreement? (Please use whole numbers only)

Are you currently behind on these payments?

[Yes] [No]



Appendix 2: Community Partner Survey Questions

1. I am a (check all that apply)

[Current or former board member of a community action agency]

[Donor or funder of a community action agency]

[Leader or staff member of a local organization]

[Local business owner]

[Government official]

[Other (please specify)]

- 2. Your organization's name (if applicable):
- 3. What is the zip code of your organization's main office?
- 4. How would you classify your organization? (Check all that apply)

[Community-based organization]

[Faith-based organization]

[Private sector]

[Public sector]

[Educational institution]

[Other (please specify)]

- 5. Which counties do you serve?
- 6. Which best describes your role within the organization?

[Leadership team (e.g. Executive Director, principal)]

[Staff (e.g. Community health worker, teacher)]

[Other (please specify)]

- 7. What are the top places in the community that you regularly refer individuals to for help?
- 8. On a scale of 1 to 5, with 1 being "not needed" and 5 being "needed very much", how much do you think each of the following are needed in your community? If your community already has this resource, select "our community already has this".

[A place to go to get help with applying for Social Security, SSDI, WIC, TANF, etc.]

[Assistance with legal services (e.g. family law, evictions, expungement, debt collection)]

[Counselors who work with families toward self-sufficiency]

[Neighborhood cleanup projects]

[Crime awareness/ Crime Reduction]

[Assistance with fines & fees]

[Good jobs with higher wages & benefits and/or opportunities to advance]

[GED Classes]

[English as a second language classes]

[Computer skills training / job skills training]

[Help with job search & applications]

[Budgeting classes and/or credit counseling/repair]

[Parenting classes and/or classes on healthy relationships]

[Nutrition education / healthy eating workshops]

[Counseling services]

[Programs and activities for seniors]

[Help with home health problems, like mold or lead]

[Help to make homes more energy efficient (weatherization)]

[Help to make housing more affordable (e.g. rental assistance, housing vouchers, housing

development)]

[Addiction treatment services]

[Second-chance hiring programs for those with criminal records]

[Other (please specify)]



- 9. Which of the above is the top need in your community and why?
- 10. Which of the above is the second most important need in your community and why?
- 11. You indicated that your community already has these. How important is it to continue providing these resources?
 - [1- Not important] to [5- Very important]
- 12. Which community action agencies/programs have you worked with? [List of Southern Agencies]
- 13. What impact has community action had on your community?
- 14. Can you give a specific example to illustrate why you provided that answer?
- 15. What else could community action be doing to end poverty in your community?



Appendix 3: Resources

- ⁱ Kucklick, A. & Manzer, L. (2022). Overlooked and Undercounted: Struggling to Make Ends Meet in Indiana. *Indiana Community Action Poverty Institute*. https://iiwf.incap.org/reports
- Brady, D. (2019). Theories of the Causes of Poverty. Annual Review of Sociology, 45, 155-175.
- Thompson, M. N., & Dahling, J. J. (2019). Employment and poverty: Why work matters in understanding poverty. *American Psychologist*, 74(6), 673.
- Hahn, H. & Simms, M. (2021). Poverty Results from Structural Barriers, Not Personal Choices. Safety Net Programs Should Reflect That Fact. *Urban Institute. https://www.urban.org/urban-wire/poverty-results-structural-barriers-not-personal-choices-safety-net-programs-should-reflect-fact*
- ^v Jojo, Z. (2018). Creating an environment for the restoration of dignity to disadvantaged mathematics foundation classrooms. *Environment and Social Psychology*, 3. 10.18063/esp.v3.i2.695.
- vi Aliprantis, D. & Carroll, D. R. (). What is behind the persistence of the racial wealth gap? *Federal Reserve Bank of Cleveland.* https://www.clevelandfed.org/en/publications/economic-commentary/2019/ec-201903-what-is-behind-the-persistence-of-the-racial-wealth-gap
- vii Macey, E. (2019). Wages, Wealth, and Poverty: Where Hoosier Women Stand and Ways Our State Can Close the Gaps. *Indiana Community Action Poverty Institute*. https://iiwf.incap.org/wage-and-wealth-gaps
- viii Abrams, E. M., Greenhawt, M., Shaker, M., Pinto, A. D., Sinha, I., & Singer, A. (2022). The COVID-19 pandemic: Adverse effects on the social determinants of health in children and families. *Annals of Allergy, Asthma & Immunology*, 128(1), 19-25.
- ^{ix} Hanushek, E. A., & Woessmann, L. (2020). The economic impacts of learning losses. Organisation for Economic Co-operation and Development.
- https://www.edworkingpapers.com/sites/default/files/Hanushek%2BWoessmann%202020%20OECD%20Education%20Working%20Paper%20No.%20225.pdf
- X United Nations (2023). Ending Poverty. https://www.un.org/en/global-issues/ending-poverty.
- ^{xi} Blair, C. & Raver, C. C. (2018). Poverty, Stress, and Brain Development: New Directions for Prevention and Intervention. *Acad Pediatr* 16(3). https://www.ncbi.nlm.nih.gov/pmc/articles/PMC5765853/
- At the county level, particularly when disaggregating by gender, race, or age, sample sizes tend to be smaller and therefore, results have a wider margin of error. Use caution in interpreting results.
- xiii In addition to questions about race/ethnicity, the Census Bureau asks individuals if they identify as Hispanic/Latino or not Hispanic/Latino.
- xiv Tunstall, R., Bevan, M., Bradshaw, J., Croucher, K., Duffy, S., Hunter, C., ... & Wilcox, S. (2013). The links between housing and poverty: an evidence review. *York: Joseph Rowntree Foundation*.
- $^{\rm xv}$ OASH (2023). Quality of Housing. https://health.gov/healthypeople/priority-areas/social-determinants-health/literature-summaries/quality-housing
- ^{xvi} iii</sup> U.S. Department of Energy, Office of Energy Efficiency and Renewables (2018). Weatherization works. https://www.energy.gov/sites/prod/files/2018/03/f49/WAP-fact-sheet final.pdf
- xvii U.S. Department of Housing and Urban Development (2023). Fair Market Rents.

https://www.huduser.gov/portal/datasets/fmr.html

- xviii Fuller, J. B., & Raman, M. (2022). Building from the bottom up. *Harvard Business School*. https://www.hbs.edu/managing-the-future-of-
- work/Documents/research/Building%20From%20The%20Bottom%20Up.pdf
- xix Scott, J., Edwards, K., & Stanczyk, A. (2020). Moonlighting to the side hustle: The effect of working an extra job on household poverty for households with less formal education. *Families in Society*, *101*(3), 324-339.
- xx Ridley, M., Rao, G., Schilbach, F., & Patel, V. (2020). Poverty, depression, and anxiety: Causal evidence and mechanisms. *Science*, *370*(6522), eaay0214.
- xxi Stanczyk, A. B. (2019). Does paid family leave improve household economic security following a birth? Evidence from California. *Social Service Review*, *93*(2), 262-304
- xxii Indiana Community Action Poverty Institute (2022). Medical Debt in Indiana. https://institute.incap.org/medical-debt xxiii Indiana Chamber of Commerce (2022). Annual workforce surveys. https://www.indianachamber.com/news-resources/studies-reports/education-workforce-development/
- xxiv Quintanilla, V. D., & Thelin, R. (2019). Indiana Civil Legal Needs Study and Legal Aid System Scan. *Indiana University Public Policy Institute*, (19-C01).
- xxvi Ridley, M., Rao, G., Schilbach, F., & Patel, V. (2020). Poverty, depression, and anxiety: Causal evidence and mechanisms. *Science*, *370*(6522), eaay0214.
- xxviii UNICEF. (2020, June 16). Universal child benefits. https://www.unicef.org/social-policy/unicersal-child-benefits xxix lbid.



Van Ryzin, M., Fishbein, D., & Biglan, A. (2018). The Promise of Prevention Science for Addressing Intergenerational Poverty. *Psychology, public policy, and law: an official law review of the University of Arizona College of Law and the University of Miami School of Law, 24*(1), 128–143. https://doi.org/10.1037/law0000138 xxxi lbid.